

## WHO WE ARE

Pratter: (price matters) is a medical cost transparency and cost savings company

100% independent of health insurance companies to maximize our impact

Mission: help millions save billions on routine outpatient care





## WHAT WE'LL COVER:

- Overview of three IT platforms (products)
- Who is Pratter for? Best-fit end-buyers and intermediaries
- Determining which product to lead with
- Pricing
- Partnering with Pratter: agreements and support





### SUITE OF IT PRODUCTS AND FEE-BASED CONSULTING SERVICES

### Money Map 家

TAP THE MAP<sup>®</sup>: LOW-COST, IN-NETWORK OUTPATIENT CARE LOCATOR For employees/plan members

### Search & Save 家

DATABASE OF 600 ROUTINE OUTPATIENT PROCEDURES For employees/plan members, concierge and benefits professionals

### The Pratter Report 家

THE ULTIMATE IN MEDICAL COST TRANSPARENCY For plan fiduciaries and benefits professionals

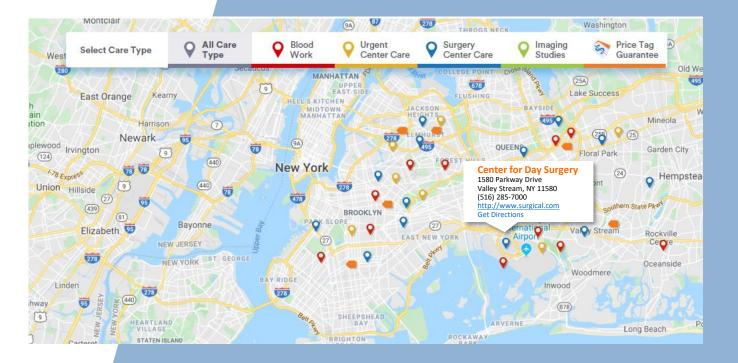
## Money Map 🗞

LOWER-COST, IN-NETWORK OUTPATIENT CARE LOCATOR For employees/plan members

### Tap the Map®

- Tap a care category
- Tap a Google marker
- Done in seconds

No typing, no searching, no scrolling



## Money Map 🗞

### LOW-COST, IN-NETWORK OUTPATIENT CARE LOCATOR For employees/plan members





### **INCENTIVES** MONEY MAP MONEY MOTIVATES

### 1. Waive co-pay and/or coinsurance

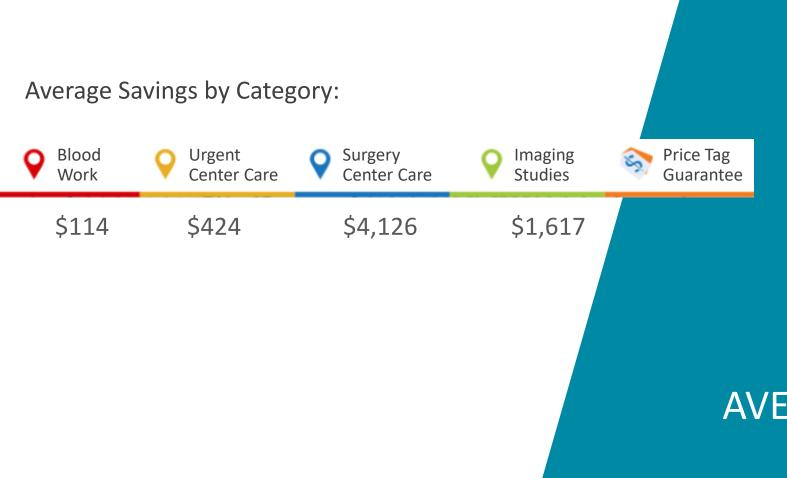
Pratter works with your health plan TPA

### 2. Global Cash Card debit Visa

Reward pushed to debit Visa in 24-96 hours (Separate contract with GCC)



## MONEY MAP MATH CASE STUDY ON 30,000 MEMBERS/100,000 LIVES



### AVERAGE SAVINGS: 60%

## MONEY MAP LAUNCH

- Launch in 30 days. All we need is:
  - Plan member census
  - Must include email addresses!
- No changes to the health plan or network

30

• No changes to negotiated discounts

## Search & Save 🗞

DATABASE OF 600 ROUTINE OUTPATIENT PROCEDURES For employees/plan members, concierge and benefits professionals

- Database of 1 billion Medicare claims through Pratter's contract with CMS
- Shows lowest-to-highest charges (retail rate) by provider and the claim allowables (real discounted price paid)
- Compare facility's charge amount to what Medicare pays the facility
- Displays Pratter "Price tag guarantees" or cash prices
- Shows network/carrier claims allowable (if data available)
- Perfect for Reference-Based Pricing (RBP)



#### **Refine Search Criteria**

| zipcode | •  |   |       |           |
|---------|----|---|-------|-----------|
| 77002   |    |   |       |           |
| within  | 25 | • | miles | Set New Z |

Blood Work >

Cardiology >

CT 🕨

Dermatology >

Doctor's Visits

Ear, Nose and Throat (ENT)

Family Medicine

Gastroenterology

General Surgery

Miscellaneous Imaging

MRIs ►

Neurology

Neurosurgery >

Obstetrics/Gynecology >

Ophthalmology >

Orthopedic Surgery

Pain Anesthesiology >

Pediatrics

**Physical Medicine and** 

Rehabilitation **•** 

Physical Therapy >

Podiatry >

Pulmonary Medicine >

Ultrasound **•** 

### Medical Costs for a Abdominal and Pelvic CT Within 25 Miles of zip code 77002

Save on medical care – search from over 250,000,000 care item prices - best deals on top

the users insurer is: Blue Shield

#### Select Another Provider:

Blue Shield

pcode

For imaging, the price listed does not include the radiologist interpretation fee.

### **GREEN IMAGING-HOUSTON WESTCHASE**

9701 Richmond Avenue Suite 122 Houston, Tx 77042 Distance: approximately 10 miles



SURGERY SPECIALTY HOSPITALS OF AMERICA SE HOUSTON 4301 B Vista Pasadena, Tx 77504 Distance: approximately 13 miles

\$305 S776 Charge Amount **Discount Rate** 

Medicare

### TH HEALTHCARE, LTD.

1313 Hermann Dr Houston, Tx 77004 Distance: approximately 2 miles

S1,935 **\$258** Charge Amount Discount Rate

#### NORTH CYPRESS MEDICAL CENTER OPERATING

21214 Northwest Fwy Cypress, Tx 77429 Distance: approximately 20 miles



### TRIUMPH HOSPITAL OF EAST HOUSTON, LP

350 Blossom St Webster, Tx 77598 Distance: approximately 20 miles

\$3,629 Charge Amount

•



#### **TEXAS CHILDREN'S HOSPITAL** 6621 Fannin St Houston, Tx 77030 Distance: approximately 3 miles

\$3,632 Charge Amount



### MEMORIAL HERMANN REHABILITATION HOSPIT

21720 Kingsland Blvd Katy, Tx 77450 Distance: approximately 22 miles

\$3,775 Charge Amount



**\$270** 

### UNIVERSITY OF TEXAS M. D. ANDERSON CANCEF

1515 Holcombe Blvd Houston, Tx 77030 Distance: approximately 3 miles



Cardiology .

CT .

----

Dermatology +

Doctor's Visits .

Ear, Nose and Throat (ENT) 🔹

Family Medicine 🔹

Gastroenterology .

General Surgery .

Miscellaneous Imaging .

MRIs 🕨

Neurology Neurology

Neurosurgery •

Obstetrics/Gynecology .

Ophthalmology 

Orthopedic Surgery 🖡

Pain Anesthesiology 🕨

Pediatrics .

Physical Medicine and Rehabilitation .

Physical Therapy .

Podiatry 🕨

Pulmonary Medicine .

Ultrasound .

Urine Tests 🕨

Urology 🕨

X-rays 🔹

#### WILLIAM BEAUMONT HOSPITALS- TROY

44201 Dequindre Rd Troy, Mi 48085 Distance: approximately 24 miles





| KYLE ANDERSON ORTHOPEDIC SURGERY MALE Quality **** 26025 LAHSER RD SOUTHFIELD MI 48033 | JAMES BICOS<br>ORTHOPEDIC SURGERY<br>MALE<br>Quality<br>****<br>24255 W 13 MILE RD BINGHAM FARMS MI 48025 | MARK BERGIN<br>ORTHOPEDIC SURGERY<br>MALE<br>Quality<br>***<br>23829 LITTLE MACK AVE SAINT CLAIR SHORES MI 48080 |
|--|---|--|
| Phone: (248) 631-1900  | Phone: (248) 888-8085   | Phone: (586) 731-1300  |
| More Info  | More Info   | More Info  |

### WILLIAM BEAUMONT HOSPITAL

44201 Dequindre Road Troy, Mi 48085 Distance: approximately 24 miles

### \$26,619 Charge Amount Discount Rate



ST. MARY MERCY HOSPITAL

36475 Five Mile Rd Livonia, Mi 48154 Distance: approximately 4 miles

\$27,876 \$14,691 Discount Rate

Hospital Quality Böth percentile in state

ST MARY MERCY HOSPITAL

36475 Five Mile Road Livonia, Mi 48154 Distance: approximately 4 miles



Hospital Quality 55th percentile in state

## The Pratter Report 较

THE ULTIMATE IN MEDICAL COST TRANSPARENCY For plan fiduciaries and benefits professionals


### Total Transparency:

For the first time, clear and specific answers to...

- What?
- Who?
- How much?
- How many times?

All in just a few clicks of the mouse.

### Top 30 Procedures by Total Cost for ABC Company



### Facility Detailed for Colonoscopy

im Allowable is the cost of a single-accordura for the CTR-code at the facility, Number of Claims is the sum of claims for the chosen CPT code at the facility

| Facility Name Revised | Claim Allowable |   | Numbe       | r of Claims | National Average Payment |  |
|-----------------------|-----------------|---|-------------|-------------|--------------------------|--|
| Hospital One          | \$4,087         |   |             | 1           | \$1,200                  |  |
| Hospital Two          | \$2,580         | Ì | See.        | 2           | \$1,200                  |  |
| Hospital Three        | \$2,403         |   | $  \rangle$ | 6           | \$1,200                  |  |
| Hospital Four         | \$1,871         |   |             | 1           | \$1,200                  |  |
| Surgery Center One    | \$1,274         |   | 1           | 1           | \$1,200                  |  |
|                       |                 |   | No.         |             |                          |  |

No plan should accept this. Average claim paid: \$2,437

## **1** Know Your Top 10 Cost Drivers

| CPT   | Care Category   | Spend Amo     | unt   |       |          |        |                                     |             |                |           |
|-------|---|---------------|-------|-------|----------|--------|-------------------------------------|-------------|----------------|-----------|
| 99214 | Established patient follow up visit, Level 4, Medicare and Non-Medicare |               |       |       |          |        |                                     |             |                |           |
| 99213 | Established patient follow up visit, Level 3, Medicare and Non-Medicare |               |       |       |          |        |                                     |             |                |           |
| 93005 | EKG tracing only  |               |       |       |          |        |                                     |             |                |           |
| 99285 | ER visit, level 5   |               |       |       |          |        |                                     |             |                |           |
| 99284 | ER visit, level 4, high severity  |               |       |       |          |        |                                     |             |                |           |
| 99283 | ER visit, level 3, moderate severity                                    |               |       |       |          |        |                                     |             |                |           |
| 85025 | Complete blood cell count (CBC) with differential                       |               |       |       |          | The    | ton 10 -                            | 12 proce    | edures ger     | perally   |
| 97110 | Therapeutic Exercises   |               |       |       |          |        |                                     |             |                | · · · · · |
| 99204 | Medicare new doctor visit, Level 4                                      |               |       |       |          | acc    | account for 50% of a plan's routine |             |                |           |
| 99203 | Medicare new doctor visit, Level 3                                      |               |       |       |          |        | out                                 | patient     | spend.         |           |
| 45385 | Colonoscopy with polyp removal via snare                                |               |       |       |          |        |                                     |             |                |           |
| 97140 | Manual Therapy Techniques   |               |       |       |          |        |                                     |             |                |           |
| 70553 | Brain MRI with and without contrast                                     |               |       |       |          |        |                                     |             |                |           |
| 93306 | Echocardiogram  |               |       |       |          |        |                                     |             |                |           |
|       |   | \$0 \$200,000 | \$40( | 0,000 | \$600,00 | 0 \$80 | 0,000 \$1                           | ,000,000 \$ | \$1,200,000 \$ | 1,400,000 |

## 2 See Every Spend by Provider and Procedure

| 99214   | Established patient follow up visit, Le  |              |   |                  |                             | ~      |
|---------|--|--------------|---|------------------|-----------------------------|--------|
| 99213   | Established patient follow up visit, Le  |              |   |                  |                             |        |
| 93005   | EKG tracing only                         |              |   |                  |                             |        |
| 99285   | ER visit, level 5                        |              |   |                  |                             |        |
| 99284   | ER visit, level 4, high severity         |              |   |                  |                             |        |
| Filte 🖅 | Facility Name Revised                    | Average Paid | Ŧ | Number Of Claims | National Average Payment    | :      |
| 93005   | St Joseph Mercy Hospital Ann Arbor       | \$14,558     |   | 2 7              | \$60                        | ^      |
|         | St John Hospital                         | \$14,541     |   | 9                | \$60                        |        |
|         | *Oakwood Hospital Medical Cen            | \$12,423     |   | 1                | \$60                        |        |
|         | Jersey Shore University Medical Ct       | \$9,799      |   | 1                | \$60                        |        |
|         | Promedica Bixby Hospital                 | \$9,785      |   | 3                | No plan should accept this, |        |
|         | Mclaren Regional Medical Ctr             | \$8,600      |   | 1                |                             |        |
|         | Heritage Hospital                        | \$6,330      |   | 2                | even if the procedure is    |        |
|         | Eaton Rapids Medical Center              | \$6,102      |   | 1                | performed at a hospital.    |        |
|         | Saint Lukes Northland Hospital Corporati | \$5,830      |   | 1                | \$60                        |        |
|         | Eagle Pass Er                            | \$5,734      |   | 1                | \$60                        |        |
|         | Tx Health Plano                          | \$5,696      |   | 1                | \$60                        |        |
|         | Alpena Regional Medical C                | \$5 682      |   | 8                | \$60                        | $\sim$ |
|         |  | ~~~~~        |   |                  |                             |        |
|         | Shmg Urgent Care                         | \$36         |   | 1                | \$60                        |        |
|         | Beaumont Professional Services           | \$28         |   | 1                | \$60                        |        |
|         | Physicians Clinic Of Iowa                | \$22         |   | 1                | \$60                        | ~      |

## 3 See Frequency of Use by Plan Members

| 97140   | Manual Therapy Techniques            |              |   |                  |                              |   |
|---------|--------------------------------------|--------------|---|------------------|------------------------------|---|
| 70553   | Brain MRI with and without contrast  |              |   |                  |                              |   |
| 93306   |                                      |              |   |                  |                              | - |
|         | Echocardiogram                       |              |   |                  |                              | - |
| 43239   | EGD with biopsy                      |              |   |                  |                              | _ |
| 45380   | Colonoscopy with polyp removal via c |              |   |                  |                              |   |
| Filte 🖅 | Facility Name Revised                | Average Paid | Ŧ | Number Of Claims | National Average Payment     |   |
| 93306   | Mercy St Anne Hospital               | \$5,105      |   | 1 _              | \$595                        | ~ |
|         | *William Beaumont Hospital           | \$4,580      |   | 12               | \$595                        |   |
|         | St Joseph Mercy Hospital             | \$3,183      |   | 5                | \$595                        |   |
|         | Midmich Med Centr Midland            | \$2,624      |   | 1 _              | \$595                        |   |
|         | Mercy Regional Health Center Inc     | \$1,985      |   | 1                | Costly spending patterns for |   |
|         | DIp Marquette General Hospital       | \$1,957      |   | 9                | routine ultrasounds.         |   |
|         | Promedica Flower Hospital            | \$1,874      |   | 1                | \$282                        | - |
|         | Midmich Med Centr Gladwin            | \$1,790      |   | 1                | \$595                        |   |
|         | University Of Michigan               | \$1,760      |   | 17               | \$595                        |   |
|         | Promedica Toledo Hospital            | \$1,726      |   | 4                | \$595                        |   |
| -       |                                      |              |   |                  |                              |   |
|         | Oakland Imaging Diagnostic           | \$206        |   | 2                | \$595                        |   |
|         | Northland Radiology Inc              | \$206        |   | 4                | \$595                        |   |
|         | Michigan Imaging Group Pc            | \$206        |   | 1                | \$595                        |   |
|         | Ma Sobh Do Plic                      | \$206        |   | 1                | \$595                        |   |
|         | Genesys Practice Partners            | \$206        |   | 1                | \$595                        |   |

|       |  |  |  |            |                       |              | Nadness 🔻  | Select CPT (<br>All CPT Cod<br>Pratter Pr<br>All CPT Co | les<br>eferre |
|-------|--|--|--|------------|-----------------------|--------------|------------|---|---------------|
| 99214 | Established patient follow up visit, Level 4,  |  |  |            |                       |              |            |   |               |
| 99213 | Established patient follow up visit, Level 3,  |  |  |            |                       |              |            |   |               |
| 93005 | EKG tracing only                               |  |  |            |                       |              |            |   |               |
| 99285 | ER visit, level 5                              |  |  |            |                       |              |            |   |               |
| 99284 | ER visit, level 4, high severity               |  |  |            |                       |              |            |   |               |
| 90999 | Inpatient or outpatient dialysis services      |  |  | (Koop ()   | -lu V Evolu           | - la         |            |   |               |
| 96375 | Injection of different drug or substance into. |  |  | V Keep O   | nly X Exclu           | lde          |            |   |               |
| 99283 | ER visit, level 3, moderate severity           |  |  | CPT Code   | - 90999               |              |            |   |               |
| 98941 | Chiropractic manipulative treatment, 3 to 4    |  |  |            | Name <b>: Inpat</b> i | ent or outpa | tient dial | vsis services   |               |
| 85025 | Complete blood cell count (CBC) with differ    |  |  | Actual Spe |                       |              |            |   |               |
| 77385 | Radiation therapy delivery                     |  |  |            |                       |              |            |   | 1             |
| 97110 | Therapeutic Exercises                          |  |  |            |                       |              |            |   |               |
| 2/110 |  |  |  |            |                       |              |            |   | -             |
| 90837 | Psychotherapy, 60 minutes with patient an      |  |  |            |                       |              |            |   |               |

### Facility Detail for Inpatient or outpatient dialysis services-

*Claim Allowable* is the cost of a single procedure for the CPT code at the facility, *Number of Claims* is the sum of claims for chosen CPT code at the facility

| Filter 🗐 | Facility Name Revised | Average Paid | Ŧ | Number Of Claims | National Average Payment |
|----------|-----------------------|--------------|---|------------------|--------------------------|
| 90999    | Fmc Shelby            | \$16,793     |   | 38               |                          |
|          | Rrc Lapeer            | \$716        |   | 8                |                          |

## 5 Alerts to Potential Up-coding

| 99213 | Established patient follow up visit, Level 3, Medicare and |     |           |        |       |             |
|-------|--|-----|-----------|--------|-------|-------------|
| 93005 | EKG tracing only   |     |           |        |       |             |
| 99285 | ER visit, level 5  |     |           |        |       |             |
| 99284 | ER visit, level 4, high severity                           |     |           |        |       |             |
| 99283 | ER visit, level 3, moderate severity                       |     |           |        |       |             |
| 85025 | Complete blood cell count (CBC) with differential          |     |           |        |       |             |
| 97110 | Therapeutic Exercises                                      |     |           |        |       |             |
|       |  | \$0 | \$500 000 | \$1.00 | 0 000 | \$1 500 000 |

### Facility Detail for ER visit, level 5-

*Claim Allowable* is the cost of a single procedure for the CPT code at the facility, *Number of Claims* is the sum of claims for chosen CPT code at the facility

| Filte 🖅 | Facility Name Revised          | Average Paid | Ŧ | Number Of Claims | National Average Payment |        |
|---------|--------------------------------|--------------|---|------------------|--------------------------|--------|
| 99285   | Portage Health Inc             | \$5,998      |   | 1 7              | \$1,700                  | ^      |
|         | Central Michigan               | \$4,918      |   | 1                | \$1,700                  |        |
|         | William Beaumont Hospital      | \$3,554      |   | 15               | \$1,700                  |        |
|         | Promedica Monroe Regional Hosp | \$3,315      |   | 2                | \$1,700                  |        |
|         | Ew Sparrow Hospital            | \$3,007      |   | 1                | \$4.700                  | 7      |
|         | Marquette General Hospital     | \$2,886      |   | 1                | Corresponding number of  |        |
|         | St Jos Mercy Livingston        | \$2,845      |   | 3                | hospital admittances?    |        |
|         | Henry Ford W BImfld Hosp       | \$2,724      |   | 1                | \$1,700                  | J      |
|         | Ascension Crittenton Hosp      | \$2,698      |   | 1                | \$1,700                  |        |
|         | Lake Huron Medical Center      | \$2,477      |   | 2                | \$1,700                  |        |
|         | University Of Michigan         | \$2,436      |   | 2                | \$1,700                  |        |
|         | St Joseph Mercy Chelsea        | \$2,096      |   | 2                | \$1,700                  | $\sim$ |

## USER GUIDE

### **ONE-PAGER**

### **VIEWING YOUR REPORT**

### pratter.us

#### Your Pratter Report: Providing Insight into Your Medical Spend

The purpose of your Report is let you to see for the first time what's really going on with your medical spend, provider-by-provider and procedure-by-procedure. No other report does this. Your Pratter Report is not to an accounting or billing reconciliation report.

Workbook Tabs by Level of Importance/Utility:

- Tab 5. "Top Costs by Dollar Amount": click on a procedure/care item horizontal bar to for a line-item display of:
  - The provider by name
  - Claim allowable (paid amount) for each provider for each procedure (shows pricing variance among providers for same care item)
  - Number of claims that occurred for each provider for each procedure/care item (shows spending pattern)
  - Default is Top 30 cost drivers. To view more pricing, highlight the number 30 and type in another number such as 50. Then hit your return key for more pricing.
  - For an itemized display of all CPT codes, in the "Top Costs by Dollar Amount" tab, in the "Select CPT Code Type" box (top right-hand corner of screen), select "All CPT Codes" to see additional spends procedure-by-procedure, provider-byprovider.
- Tab 12. "The Untold Story": percent and dollar amount of itemized and un-itemized (blind) claims paid."
- Tab 13. "The Untold Story Continued": 1) total dollars paid unitemized by state and 2) top 10 medical facilities that received un-itemized monies from your health plan.
- Tab 3. "Medical Cost by Category" tab: graphic and tabular display of total spend and potential savings per category.
- Tab 4. "Medical Cost by Category: Top Categories" tab: click on a category horizontal bar for line-item details for each procedure within that category.
- Tab 1. "Medical Cost Savings Potential" tab: retrospective spend/savings potential estimate based on 100% utilization of lower-cost, in-network outpatient facilities.

#### Viewing Your Report

Your Pratter Report was generated using Tableau data visualization software. To view your Pratter Report, do the following:

- 1. Download your Pratter Report to your device.
- Download a free version of Tableau Reader. <u>https://www.tableau.com/products/reader</u>
   Open your Report

For assistance with interpreting your Report, please email Bill Hennessey, M.D., CEO at <u>bill.hennessey@pratter.us</u> to schedule a phone conversation or GoToMeeting.

## WHO IS PRATTER FOR? BEST-FIT END-BUYERS AND INTERMEDIARIES

### End Buyer:

- Self-funded plans with 500+ subscribers/employees
- Independent TPAs
- Online benefits platforms
- PEOs
- Healthcare sharing plans

### Group Benefits Professionals:

- Group benefits brokers/consultants
- Group retirement plan advisors
- Multi-service insurance agencies/financial advisory firms



## **LEAD PLATFORM:** THE PRATTER REPORT OR MONEY MAP?

### The Pratter Report 🖘

- Requires access to medical claims data including NPIs and CPT codes
  - Right plan sponsor
  - Right TPA/carrier
- Receiving claims data may take hours or weeks
- Report findings create a natural pivot to Money Map

### Money Map 家

- "Stop the hemorrhaging now"
- Launch in 30 days
- Savings can be enhanced with a Pratter Report



# **PRICING:** THE PRATTER REPORT AND MONEY MAP

### The Pratter Report 🥸

- One-time fee based on number of employees/plan members
- Price range (to end-buyer): \$1.00 to \$5.00 or more
- Guarantee: identify potential savings ≥ 50x the cost of the Report, or the fee is refunded

### Money Map 家

- PEPM
- Billed at beginning of month
- Price range (to end-buyer): \$1.00 to \$5.00
- Includes Search and Save database and Concierge



### PARTNERING WITH PRATTER PRODUCT EXPERTISE AND "FRONTLINE" SALES EXPERIENCE

### Agreements:

- Reseller
- Introducer

### Sales Support:

- Qualifying and discovery questions checklist
- Money Map launch checklist
- Customized/branded sales material
- GoToMeeting support
- On-site assistance with presentations and closing business
- Assistance with onboarding





## QUESTIONS

Mark Robinson, Chief of Business Strategy mark.robinson@pratter.us

